

Bharat Petroleum Corporation Limited

Investor Presentation

August 2021

Disclaimer



No information contained herein has been verified for truthfulness completeness, accuracy, reliability or otherwise whatsoever by anyone. While the Company will use reasonable efforts to provide reliable information through this presentation, no representation or warranty (express or implied) of any nature is made nor is any responsibility or liability of any kind accepted by the Company or its directors or employees, with respect to the truthfulness, completeness, accuracy or reliability or otherwise whatsoever of any information, projection, representation or warranty (expressed or implied) or omissions in this presentation. Neither the Company nor anyone else accepts any liability whatsoever for any loss, howsoever,

This presentation may not be used, reproduced, copied, published, distributed, shared, transmitted or disseminated in any manner. This presentation is for information purposes only and does not constitute an offer, invitation, solicitation or advertisement in any jurisdiction with respect to the purchase or sale of any security of BPCL and no part or all of it shall form the basis of or be relied upon in connection with any contract, investment decision or commitment whatsoever.

arising from use or reliance on this presentation or its contents or otherwise arising in connection therewith.

The information in this presentation is subject to change without notice, its accuracy is not guaranteed, it may be incomplete or condensed and it may not contain all material information concerning the Company. We do not have any obligation to, and do not intend to, update or otherwise revise any statements reflecting circumstances arising after the date of this presentation or to reflect the occurrence of underlying events, even if the underlying assumptions do not come to fruition.

Table of Contents



Corporate Overview
Page 4

Business Overview
Page 9

Industry Overview
Page 28



1. Corporate Overview

Introduction

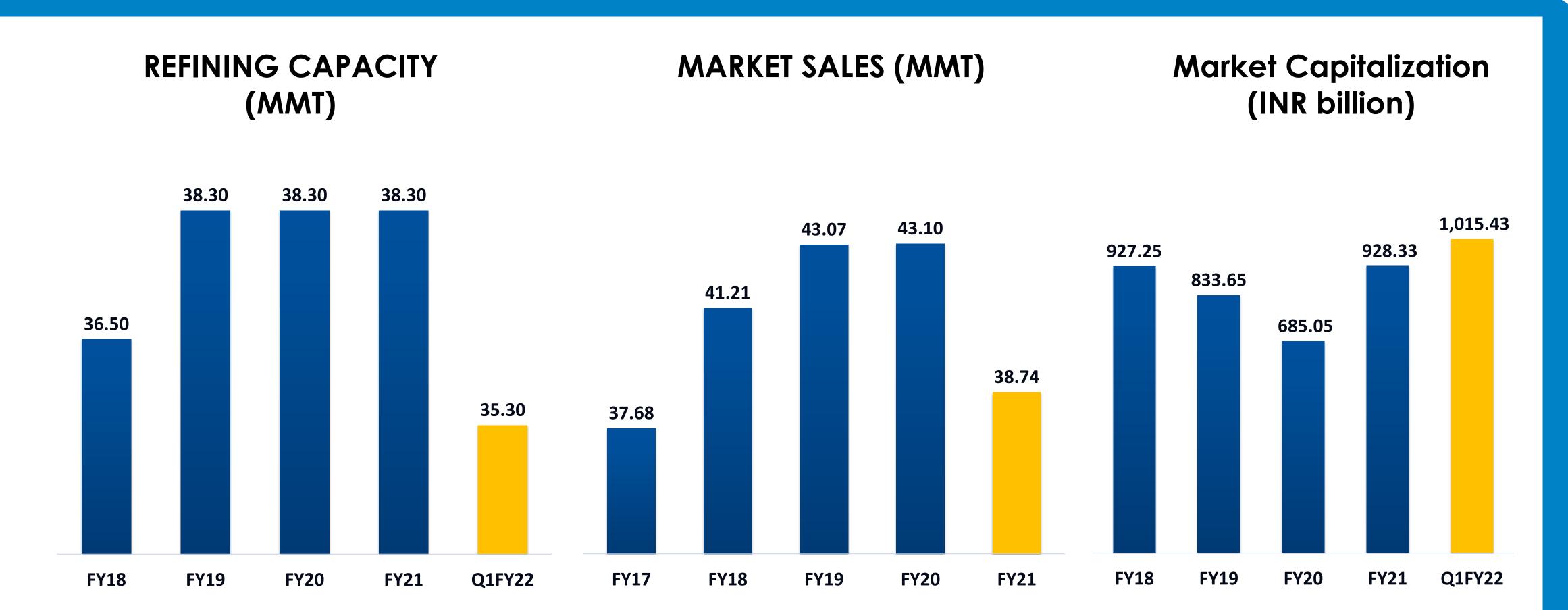
Year in 2019 by FIPI



India's 2nd largest Oil Marketing Company (OMC) with standalone domestic sales volume of 394 Ranking on Fortune 500- 2021 global list 2nd over 38.74 MMT and Market share of 23% during **FY21** Rank on Platt's Top 250 Global Energy India's 3rd largest in terms of **Refining** 3rd 114 Company Rankings 2020 Capacity (14.13 % of India's refining capacity) 1.2 BPCL's Market Capitalization recently touched 5th Lakh India's **5th largest** company by turnover ₹ 1.2 Lakh Cr Cr Balanced portfolio with Strategically located The Govt. of India conferred BPCL with Recipient of Oil **Refineries and Marketing Infrastructure** Marketing - Company of the "MAHARATNA" status in Sep 2017

BPCL 5 Year Key Physical Indicators





Market Capitalization figures as on period end

India's Leading Oil and Gas Company with presence across the Hydrocarbon Value Chain

— BPCL Evolution

Bharat Petroleum energising lives

Gol acquired Burmah Shell Refineries. Name changed to BPCL in 1977



BPCL and GAIL formed a JV, IGL, for distribution of Natural Gas in entire capital region

BPCL entered the LNG market by signing a gas sales purchase agreement with Petronet LNG

Entered into upstream business and formed Bharat Petro Resources Limited (BPRL)

Kochi Refinery capacity enhanced to 9.5 MMTPA

CCR¹ unit at Mumbai Refinery commissioned in March 2014

of Bharat Gas Formation Resources Limited for focus on Gas business

Bina capacity enhanced to 7.8 MMTPA

INDRAPRASTHA GAS LIMITED





stake on 26th March 2021. Acquired 26.62% stake from OQ S.A.O.C. making **BORL 100%** owned subsidiary

Disinvested NRL

conferred with "MAHARATNA" status in Sep 2017

KR modernized and capacity enhanced to 15.5 MMTPA

1976

2002

1998

2009 2008 2009



Started operations at its Bina refinery by launching its crude distillation unit

6 MMTPA

Refrigerated LPG storage and

Commissioning of Bina Refinery

Acquisition of upstream assets in Russia

Integrated Refinery Expansion Project (IREP) at Kochi

Restructured business into corporate centre, Strategic Business Units (SBU) and Shared Entities

First in the Indian Oil Industry to roll out **ERP Solution**

Mumbai Refinery capacity enhanced to 12 MMTPA

Euro III / IV products launched at Mumbai and Kochi Refinery

handling facility at JNPT and Uran LPG plant commissioned

Commissioned Energy Efficient CDU IV with replacement of CDU I & II at Mumbai Refinery

Commissioned Kota Jobner Pipeline and Terminal



Major Subsidiaries, JVs & Associates









2. Business Overview

Asset Portfolio



20 Blocks +15 Global Partners 7 Countries Upstream **Upstream** Along with Equity Stake Total, ENI, ONGC, Rosneft, Mitsui, OIL, Russia, Brazil, Mozambique, UAE, **Presence** BP, ADNOC, Petrobras etc. Indonesia, Australia, India in 2 Russian Entities E&P Midstream & Downstream Refining 3 Refineries 35.30 MMT SBM 937 km Infrastructure Strategically located **Refining Capacity** at Vadinar and Kochi Vadinar-Bina Crude oil pipeline Refining **58** Aviation 81 Retail 38 Geographical 53 LPG Marketing 4 Lube **Areas incl. JVs** Infrastructure **Service Stations** blending plants **Depots Bottling Plants** Storage 2241 Km Specific & Multi 17.84 MMTPA Design **Pipeline Network** capacity of Pipeline Network **Product Pipeline Network** Distribution **Distribution** ~18,768 Retail Outlets ~6,169 LPG Distributors **Network** Marketing

STRATEGIC BUSINESS UNITS

ENTITIES (Support Functions)

23

EMPLOYEES 9

9,034

Diversified Product Offering and Presence Across Value Chain



Refinery

Refining capacity of 35.3 MMTPA
14.13% of the country's refining capacity²

Retail



- •25.62% market share¹
- •~18,768 retail outlets
- •81 depots /installations

LPG



- •26.52% market share¹
- Currently over6169 distributors
- •53 LPG bottling plants

Industrial/ Commercial



Currently 8,000+ customers

Aviation



20.17% market
share¹ in ATF
58 Aviation service
stations

Lubricants



- •28.03% market share¹
- Currently 18,000+ customers
- More than 400+
 grades of products

Gas



55+ major LNG customers

- Strategically located refineries
- Pan India presence across products
- Various Innovative offerings with ventures in allied business
- Reliable, innovative and caring supplier of I&C products
- Present at all the major gateways and airports for into plane services
- Major OEM tie ups such as Hero Moto, Honda, Genuine Oil, TVS etc.

Emerging Markets

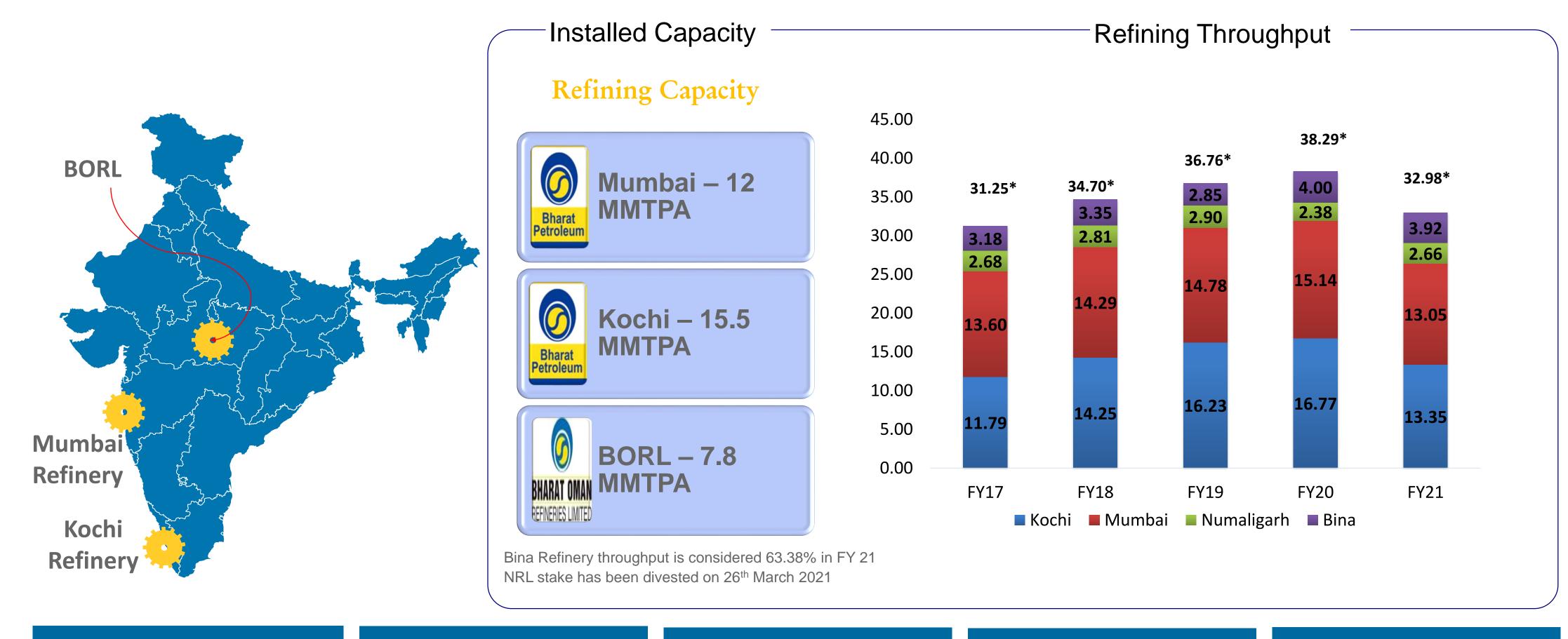
- •Three refineries in Mumbai, Kochi, and Bina
- Pioneer in branded retail outlets, branded fuels ex: Speed
- Current Domestic customer base 8.49 Crores
- Pioneer in IT integration and Supply Chain Management
- Fuel Farm
 Operations through
 MAFFFL and
 DAFFL
- Product customization

100% subsidiary BGRL for focus on Gas business Interest in 38 GAs

- 1. Market share includes sale by PSU as well as private oil marketing companies. For Lubricants it represents on PSUs share. All figures as of 30th Jun 2021.
- 2. Source: Total Refining capacity from Ministry of Petroleum and Natural Gas, PPAC

Refining Coverage





Three Strategically located refineries across India

Refinery Utilization rates above name-plate capacities

Refineries are BS VI & IMO Compliant

Flexibility to process low & high sulphur Crude

937-km cross country pipeline to source crude to BORL

Mumbai Refinery- MR





- 12 MMTPA Capacity
- Nelson Index 8.72
- API Range: 37 to 39.8
- Lubes refinery
- Hydrocracker & 2 FCCUs

- Commissioned in 1955 with processing capacity of 2.2 MMTPA now augmented to 12 MMTPA.
- Consistently, refining throughput exceeds designed capacity
- Connected with MMBPL multi product pipeline from Mumbai to
 Delhi designed to evacuate 6 MMTPA of petroleum products
- Lowest SOX emission refinery of country (< 10 T/d)</p>
- Ongoing Projects- Marine Oil Terminal Revamp, Lubricating Oil Base Stock Revamp, Reformer Feed Unit Revamp, Kerosene Hydro Treating Unit
- Commissioned new Jetty (JD-5), can receive crude fully loaded SuezMax Vessel

MR is one of the most versatile refineries in India with state of the art monitoring tools covering entire functions of refinery

Kochi Refinery- KR





- 15.5 MMTPA Capacity
- Nelson Index 11.25
- API Range: 31.8 to 37.4
- Petrochemical FCCU & FCCU
- Delayed Coker unit for bottom upgradation

- Started its journey in 1966 with capacity of 50,000 bbl per day and currently largest PSU Refinery
- Equipped to receive crude oil in Very Large Crude Carriers (VLCCs) with SPM (Single Point Mooring)
- •A 300 km long pipeline connects the refinery to various consumption points in Tamil Nadu
- Ability to swing between MS & HSD based on demand
- Ongoing Projects- MSBP (Commissioned), PDPP (Being Commissioned) and POPP (Niche Petrochemical Products)

KR to meet fuel demand of the Indian Market and create synergy for diversification into petrochemical products

BORL





- API Range: 28 to 40
- Hydrocracker
- Delayed Coker unit for bottom upgradation

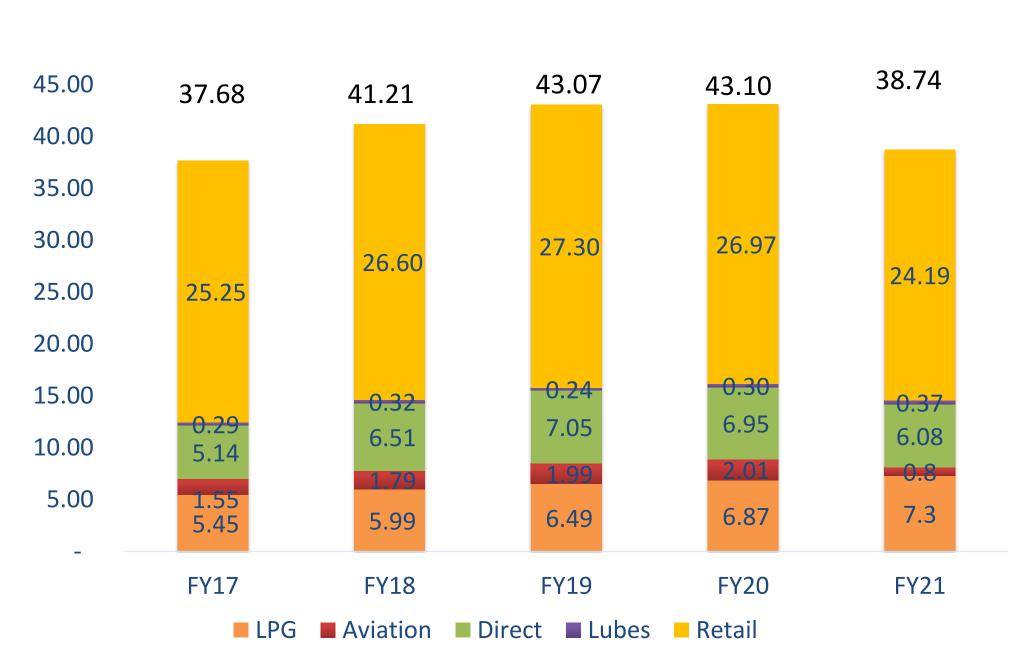
- ■Bharat Oman Refineries Limited (BORL) 7.8 MMT Refining capacity at BINA
- State of art technologies High Nelson Complexity Index 11.58
- Associated Facilities SPM, Crude Oil Terminal, 937-km cross country crude oil pipeline from Vadinar to Bina (VBPL)
- Bina Kota Pipeline for evacuation of products
- Low cost capacity expansion from 6 MMTPA to 7.8 MMTPA
- ■BPCL has acquired remaining 36.62% equity stake from OQ S.A.O.C. and has become 100% subsidiary w.e.f. 30th June 2021.

Bina refinery to consolidate refining portfolio required to support downstream retailing market in Northern and Central India

Marketing Operations and Efficiencies



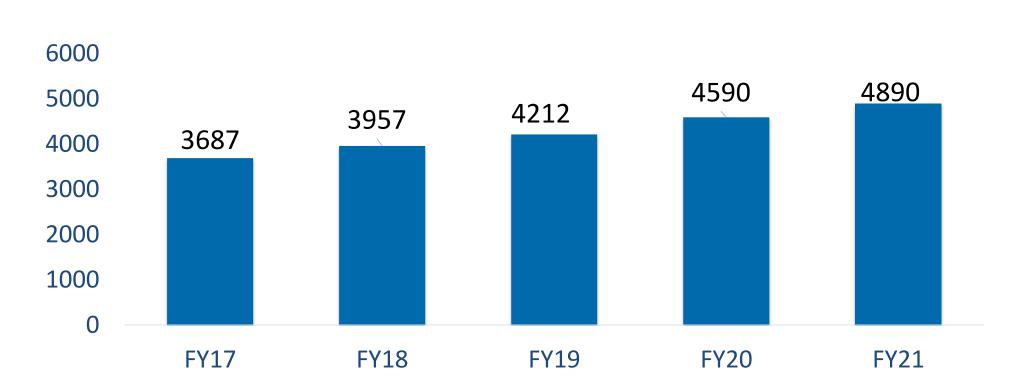




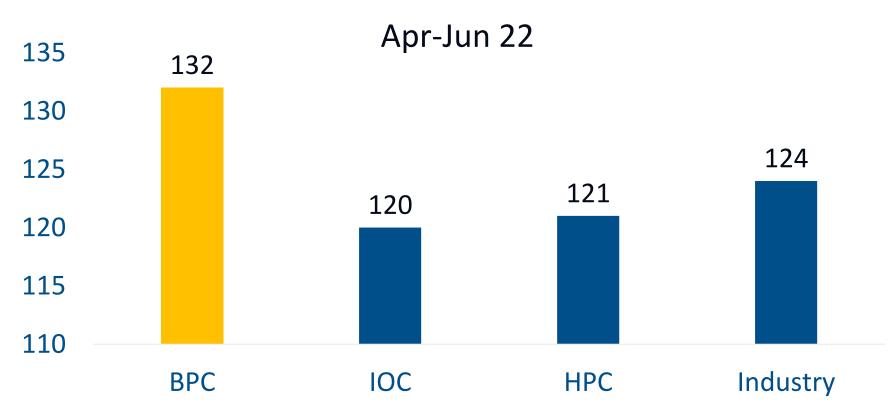
Retail Market Share MS & HSD*

- MS 28.67%
- HSD- 29.12%

*Market share is PSU Market share on Apr-Mar 21



Thru'put per Outlet BPC Vs. Industry (KL/month)



Leading Player with a Diversified product portfolio and a well-established Marketing and Distribution network

Ongoing Projects



energising lives

Kochi Refinery – MS Block Project for BS VI grade gasoline and Maximization of Naptha to gasoline (₹ 32.89 Bn) (Commissioned)

Augmentation of LPG Cryogenic Facilities at Uran (₹ 12.31 Bn)



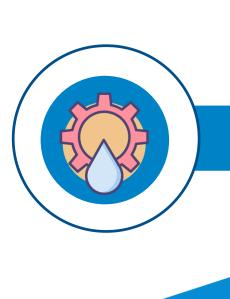
Kochi – Diversification into Niche

Petrochemicals PDPP Project- Acrylic

Acid, Oxoalcohol, Acrylates

(₹ 62.85 Bn)

(Being Commissioned)



Retail Infrastructure: Coastal terminal at Krishnapatnam and Jammu Installation
(₹ 12.57 Bn)



2G ethanol refinery at Bargarh Odisha (₹ 16.07 Bn)

Upcoming Projects

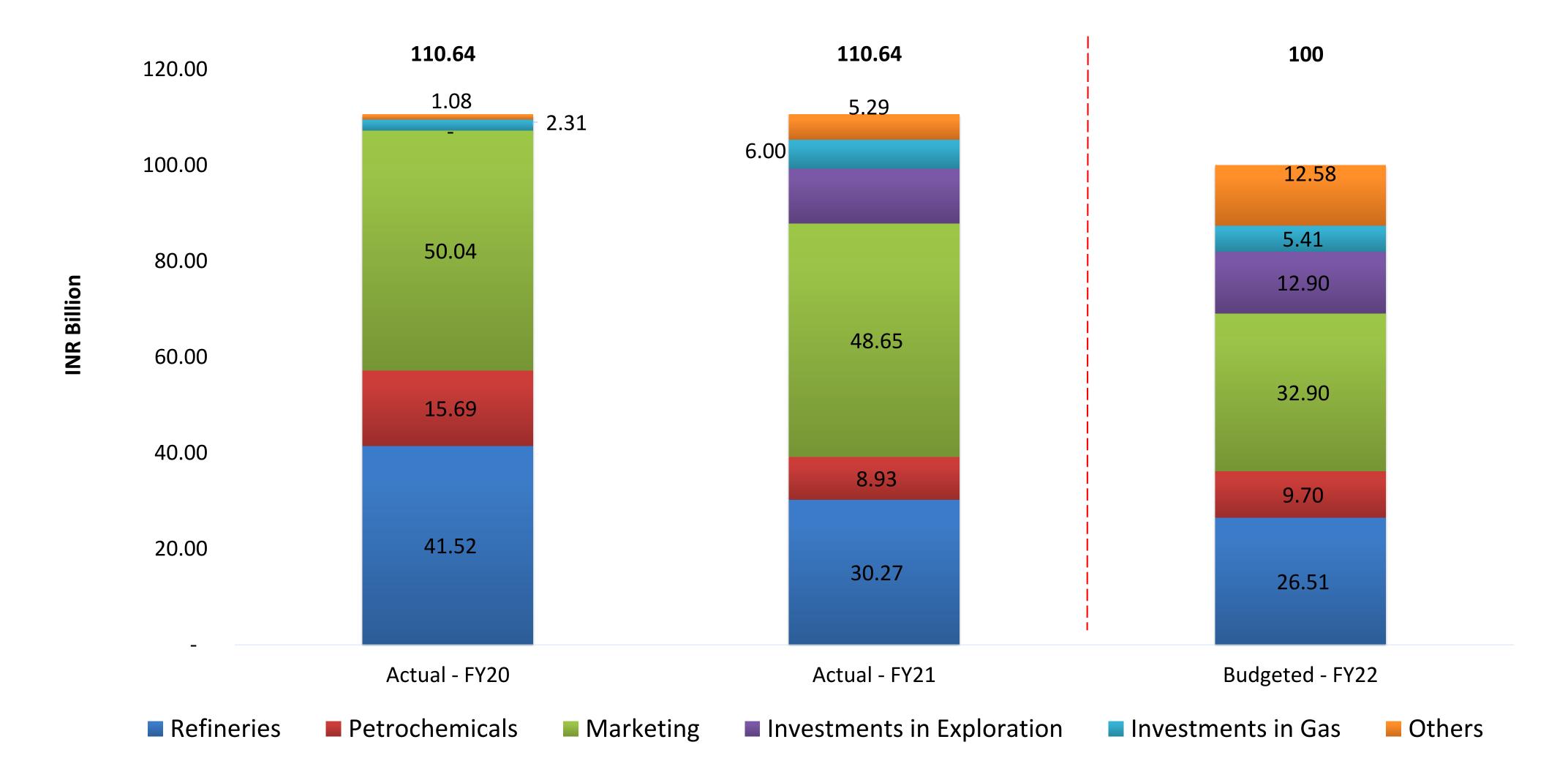


Investments in Mozambique – FID sanctioned. Project Financing agreement signed. M **UPSTREAM** BPCL has been awarded 11 GAs in 9th round and 2 GAs in 10th round of bidding M **INVESTMENTS IN GAS** Expansion of marketing infrastructure across all business verticals **MARKETING INFRASTRUCTURE** Petrochemical Project(Polyols) at Kochi to manufacture Propylene **PETROCHEMICALS** Glycol, Ethylene Glycol, Polyol **PIPELINES** Cross country LPG pipeline from Kandla to Gorakhpur through a JV **RASAYANI** Marketing Infrastructure & other facilities at Rasayani near Mumbai

Capex expenditure of INR 40.01 Bn in Q1 FY22 (Incl. investment in Subsidiaries/JVs)

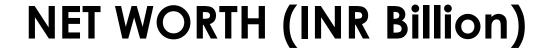
- CAPEX Strategy



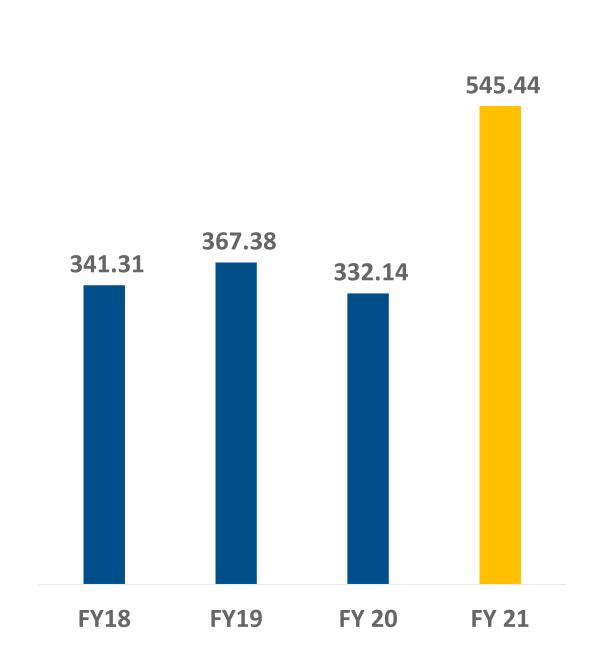


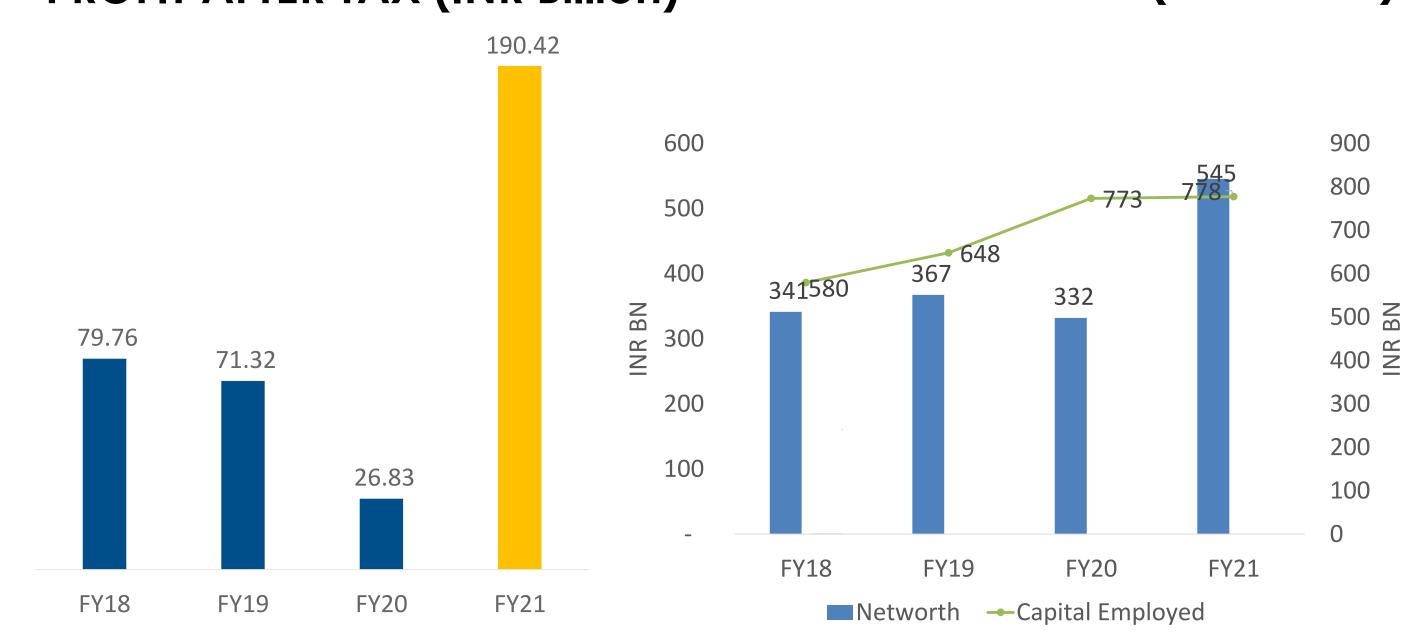
Financial Performance











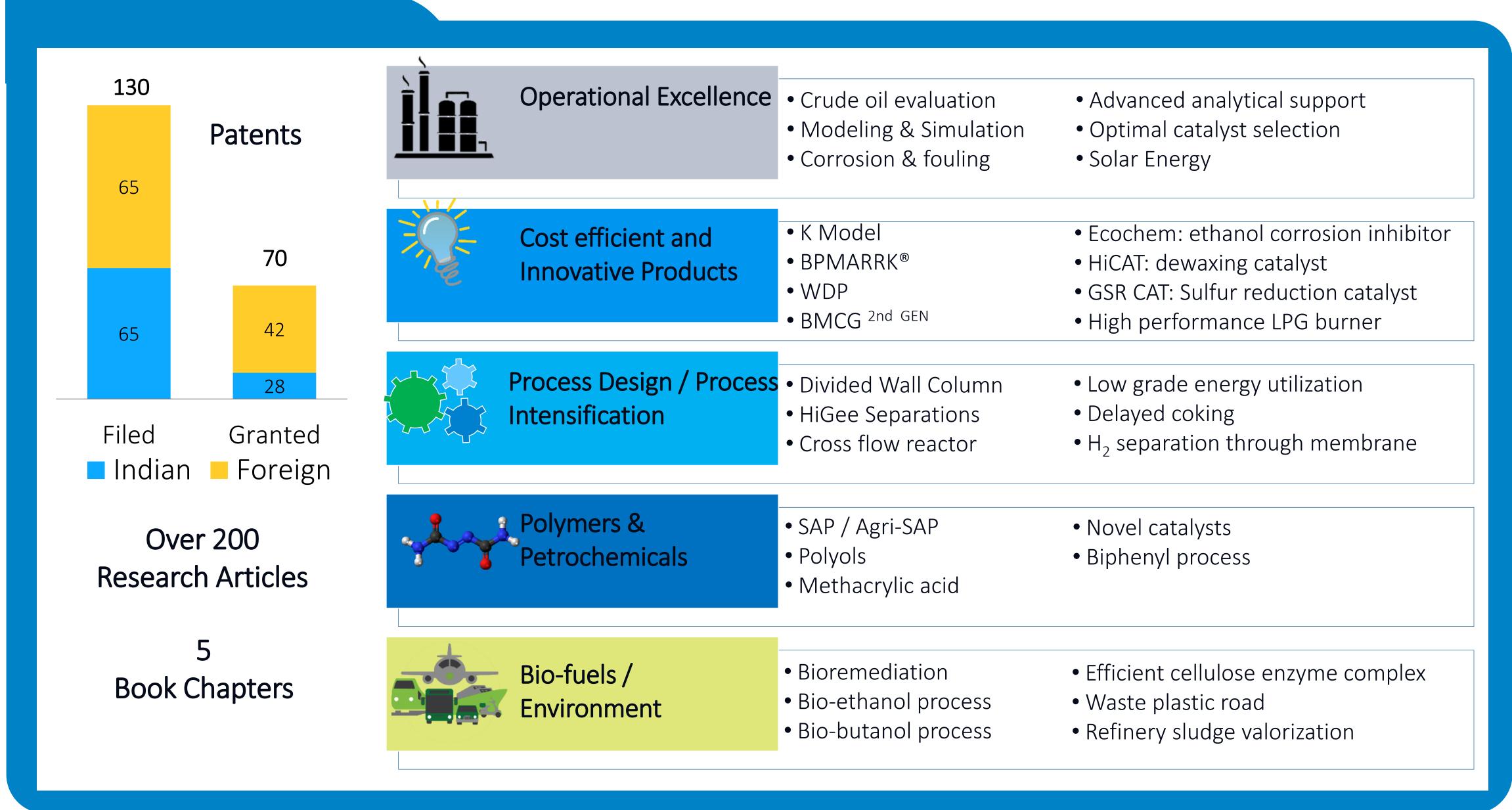
Financial Ratios	FY19	FY 20	FY 21	Q1 FY 22
Total Debt-Equity	0.79	1.26	0.48	0.38
Profit After Tax as % of Total Equity *	20.1	8.08	34.91	10.58
Basic Earnings per Share (Rs.)	36.26	13.64	96.44	7.08

^{*} Quarterly Data Annualized

BPCL R&D

Innovative Solutions





Gas Business



energising live



Supply

- LNG supply security:
 - Long term tie ups of 0.85 MMTPA valid till 2028 at Dahej
 - 0.56 MMTPA valid till 2036 at Kochi
 - 1 MMTPA LNG tied up from Mozambique starting 2024 for 15 years.
- Also, Short Term /Spot volumes ranging from 0.80 to 1.0 MMTPA are tied up based on demand.



City Gas Distribution

- 38 Geographical Areas (GAs) which it operates either as wholly-owned or through JVs with other companies.
- CNG and PNG commissioned in various locations in Maharashtra, UP, HP, Punjab and Haryana



Completed Project

Liquefied-CNG Pilot Project at Aurangabad,
 Maharashtra (commissioned in March, 2021)

• 2 more GAs rewarded in FY19 in the 10th Round

2019

- Formation of Wholly owned subsidiary-BGRL for better focus on gas business
- Bagged 11 GAs in 9th Round

2018

• Foray into Bulk Gas Marketing with Commissioning of PLL's LNG Terminal at Dahej (GJ).



- Entry into Gas business through IGL (JV of GAIL & BPCL)
- Entered JV to form Petronet LNG

1998



BPRL's Upstream Story over the years...

entry Australia

Indonesia

entry

Brazil

Formation

of BPRL

& Mozambique

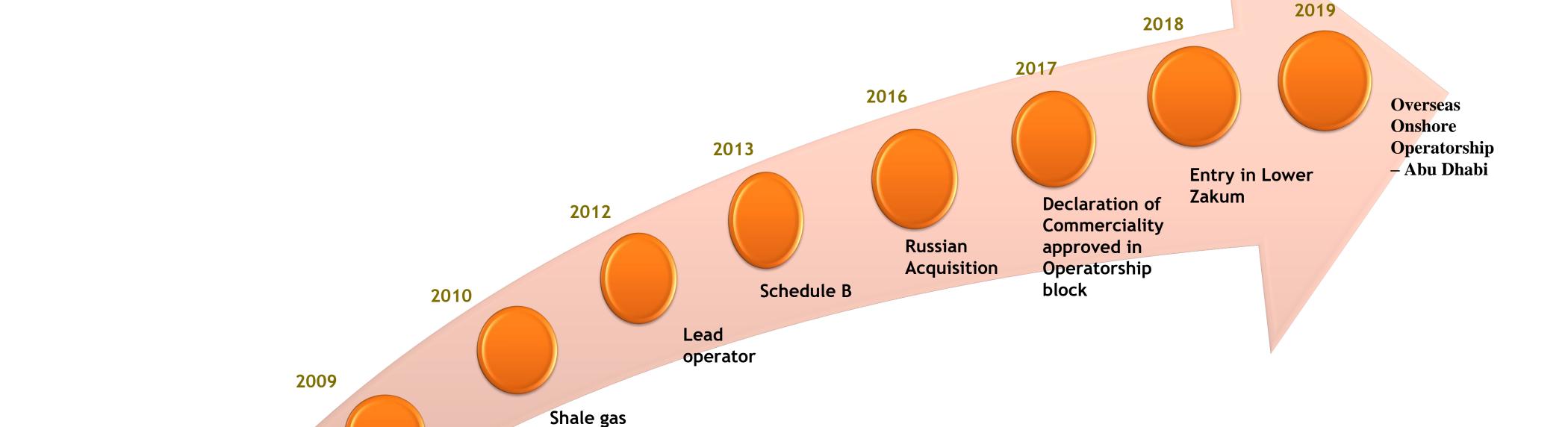
acquisition

2008

2006

Formation of E&P setup in BPCL





· Upstream - Global Spread Russia 2 **TYNGD** energising lives Vankorneft Cauvery Basin* 1 Rajasthan Basin 3 Cambay Basin** Assam-Arakan Production Indonesia 1 Nunukan Development Exploration / **Appraisal** 1 Lower Zakum 2.5 MMToE eqv. production Onshore 1 Presence in 5 continents, 7 countries Mozambique 1 Area 1 * 1 block in in Cauvery Basin is in Production, the rest BM-SEAL-11 Australia 1 EP413 are in Exploration / Development Brazil | 1 BM-C-30 ** 1 block in Cambay Basin in Development, the

BM-POT-16

rest is in Exploration / under relinquishment

Global Upstream Footprint

Partnership with established Oil and Gas operators expected to generate optimal returns for BPCL.



Within India				
Block	Operator	BPCL Stake	Other Partners	
NELP—IV				
CY/ONN/2002/2	ONGC	40.0%	ONGC	
NELP—VI				
CY/ONN/2004/2	ONGC	20.0%	ONGC	
NELP—VII				
RJ/ONN/2005/1	HOEC, BPRL	33.33%	IMC	
NELP—IX				
CB/ONN/2010/11	GAIL, BPRL	25.0%	EIL, BIFL, MIEL	
AA/ONN/2010/3	OIL	20.0%	ONGC	
CB-ONN-2010/8	BPRL, GAIL	25.0%	EIL, BIFL, MIEL	
DSF				
CY/ONDSF/KARAIKAL/2 016	BPRL	100%	_	
OALP				
CB-ONHP-2017/9	BPRL	60%	ONGC	
CY-ONHP-2017/1	ONGC	40%	-	
AA-ONHP-2017/12	OIL	10%	IOCL, NRL	

Brazil					
Block	Operator	BPCL Stake	Other Partners		
BM-SEAL-11 (2 blocks)	Petrobras	20.0%	IBV		
BM-C-30 (1 block)	Petro Rio	17.85%	IBV		
BM-POT-16 (2 blocks)	Petrobras		IBV, Petrogal, BP		

Mozambique						
Block	Operato		erator		Other Partners	
Mozambique Rovuma Bas		Total		10.0%	PTTEP, Mitsui, ENH, OVRL, BREML	
United Arab Emirates						
Block	Oper	Operator		Ot	her Partners	
Lower Zakum	ADNOC		3%	CNP	CNPC, INPEX, ENI,	
Onshore 1	Urja Bharat		50%			

Australia				
Block	Operator	BPCL Stake	Other Partners	
EP-413	Norwest		Mitsui E&P Australia	

Russia				
Block	Operator	BPCL Stake	Partners	
Vankorneft (2 licenses)	Vankorneft		Rosneft, VIPL, ONGC	
TYNGD (2 licenses)	TYNGD	9.867	Rosneft, BP, TIPL	

Indonesia					
Exploration Block	Operator	BPCL Stake	Other Partners		
Nunukan PSC	Pertamina	12.5%	Videocon		

BPCL's Strategic Vision



Most
Admired
Global Company

Go-GDP Approach to Excellence

GO GLOBAL



- Expanding global footprints in Lubes, Retailing, aviation, bunkering, trading, Consulting Services
- Export Lubes to 25+ countries by 2025

GO GREEN



- EV Charging solution
- Biogas generation from waste
- Solar & Wind Energy for captive power (10% energy requirement)

GO DIGITAL



- Digitalization of refineries through AR/VR,AI
- Digitally driven unified customer experience to drive cross/upsell

GO PETCHEM



- Mfg. niche petchem products as import substitutes
- Expanding petrochemicals portfolio further

LEVERAGING

TECHNOLOGY

INFRASTRUCTURE



PEOPLE

SAFETY & SERVICE

Awards & Recognition





Among top 20 Global Oil and Gas refining and marketing Cos



Oil Marketing - Company of the Year 2019



Sustainability Award for the Best Green Product Petrochemical sector 2019



Winner under Process Innovation Leadership Awards - Frost & Sullivan PERP 2019



Digital PSU Award at the 7th PSU awards- Governance Now



Integrated Refinery Expansion Project – the Top Refining Project of the Year 2019- *Hydrocarbon Processing journal*.

Thank you!









- 1. PRSI: Public Relations Society of India
- 2. Federation of Indian Petroleum Industry-*Best Project Management Company 2018*
- 3. Golden Peacock (Institute of Directors) awarded BPCL *Excellent Corporate Governance 2018*





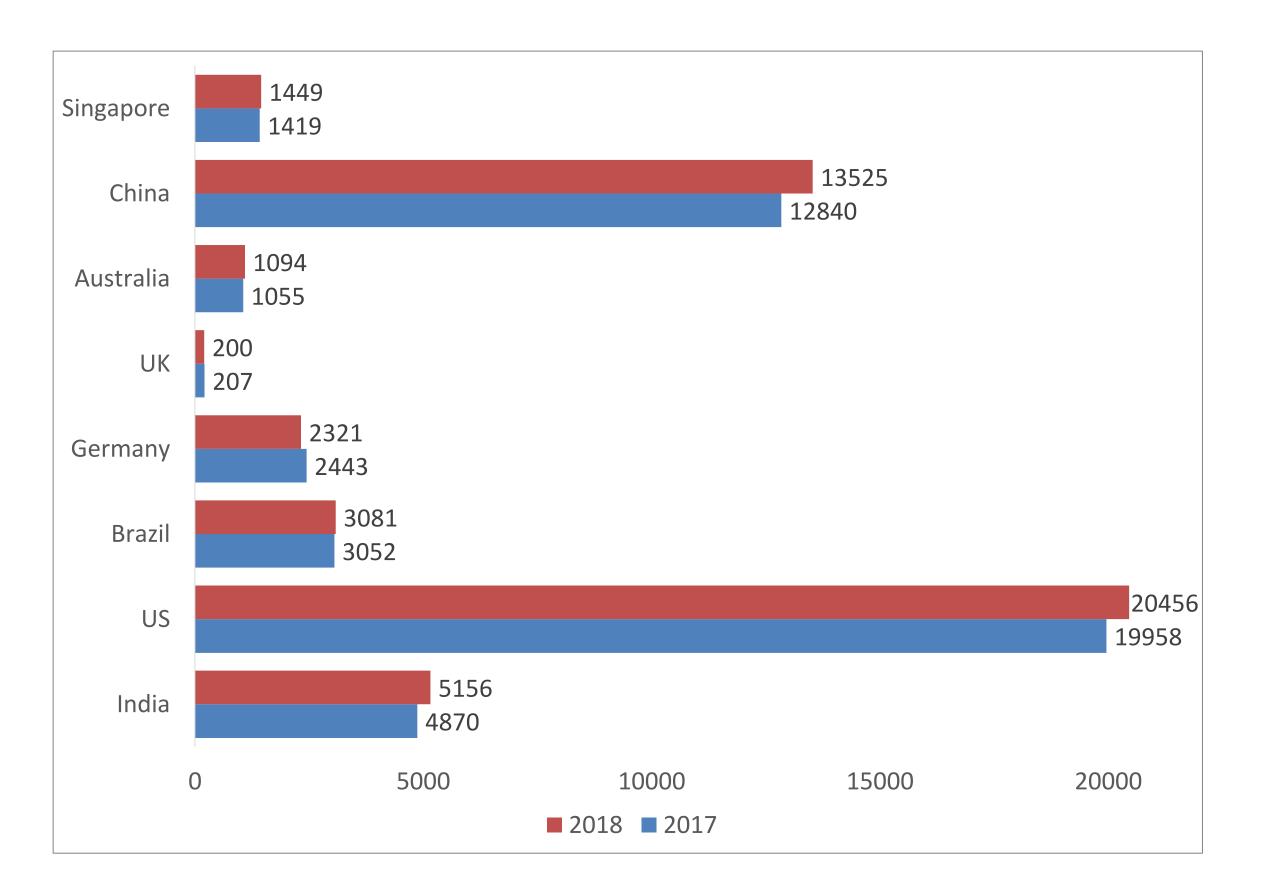
3. Industry Overview

-India - Attractive Industry Dynamics

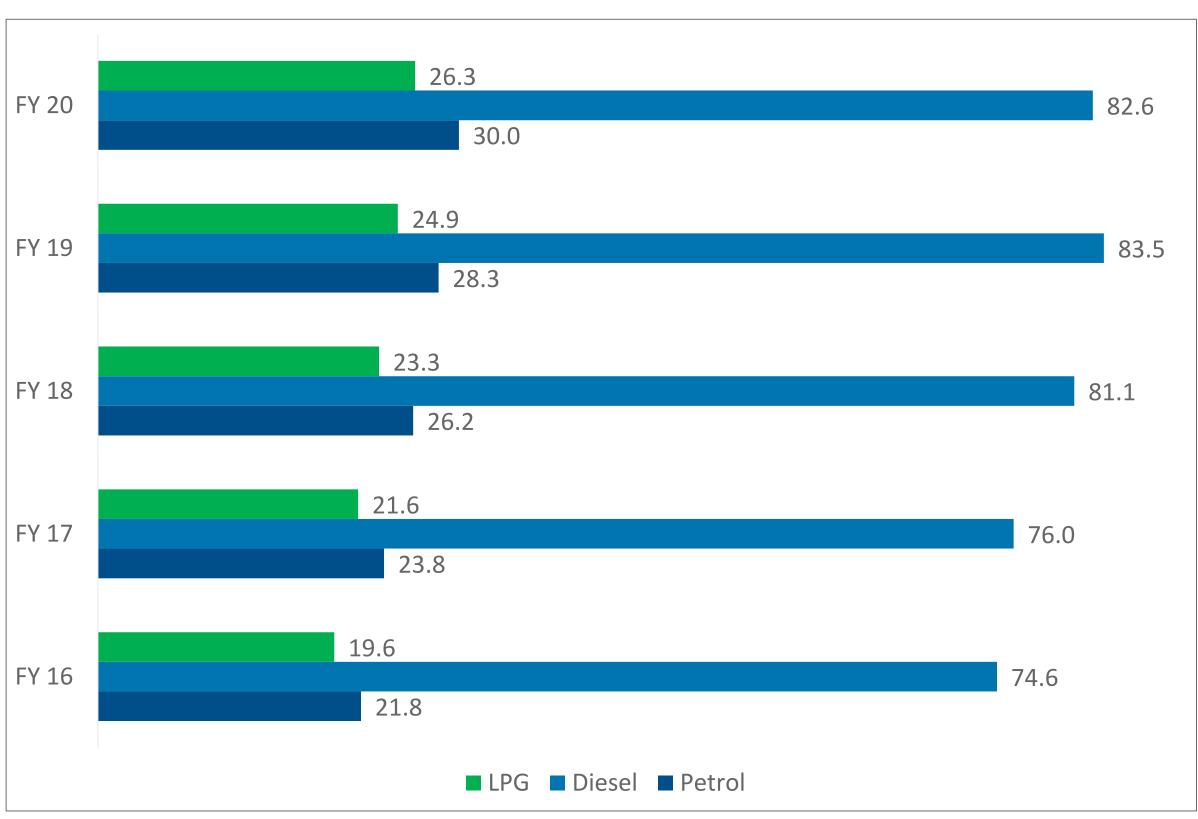


Significant potential for domestic O&G companies given low per-capita oil consumption and growing demand.

Oil: Consumption in thousands of barrels per day*



Indian Oil Demand Million Tonnes



Source: BP Statistical Review of World Energy 2019

Source: PPAC

Indian Oil Industry





Positive Policy actions

- Petrol Prices De-regulated completely
- Gasoil (Retail) Deregulation announced effective 19th October 2014
- Gasoil Bulk sales completely deregulated since January 2013
- Restricted supply/Targeted subsidies for cooking fuel products
- LPG DBTL scheme Domestic LPG fully enrolled
- SKO PDS DBTK scheme launched on pilot basis in 4 districts and now implemented in the state of Jharkhand
- Govt. has consistently compensated OMCs including BPCL for under recoveries and ensured reasonable profitability



Thank You