

Bharat Petroleum Corporation Limited

Investor Presentation

June 2021

Disclaimer



No information contained herein has been verified for truthfulness completeness, accuracy, reliability or otherwise whatsoever by anyone. While the Company will use reasonable efforts to provide reliable information through this presentation, no representation or warranty (express or implied) of any nature is made nor is any responsibility or liability of any kind accepted by the Company or its directors or employees, with respect to the truthfulness, completeness, accuracy or reliability or otherwise whatsoever of any information, projection, representation or warranty (expressed or implied) or omissions in this presentation. Neither the Company nor anyone else accepts any liability whatsoever for any loss, howsoever,

This presentation may not be used, reproduced, copied, published, distributed, shared, transmitted or disseminated in any manner. This presentation is for information purposes only and does not constitute an offer, invitation, solicitation or advertisement in any jurisdiction with respect to the purchase or sale of any security of BPCL and no part or all of it shall form the basis of or be relied upon in connection with any contract, investment decision or commitment whatsoever.

arising from use or reliance on this presentation or its contents or otherwise arising in connection therewith.

The information in this presentation is subject to change without notice, its accuracy is not guaranteed, it may be incomplete or condensed and it may not contain all material information concerning the Company. We do not have any obligation to, and do not intend to, update or otherwise revise any statements reflecting circumstances arising after the date of this presentation or to reflect the occurrence of underlying events, even if the underlying assumptions do not come to fruition.

Table of Contents



Corporate Overview
Page 4

Business Overview
Page 9

Industry Overview
Page 29



1. Corporate Overview

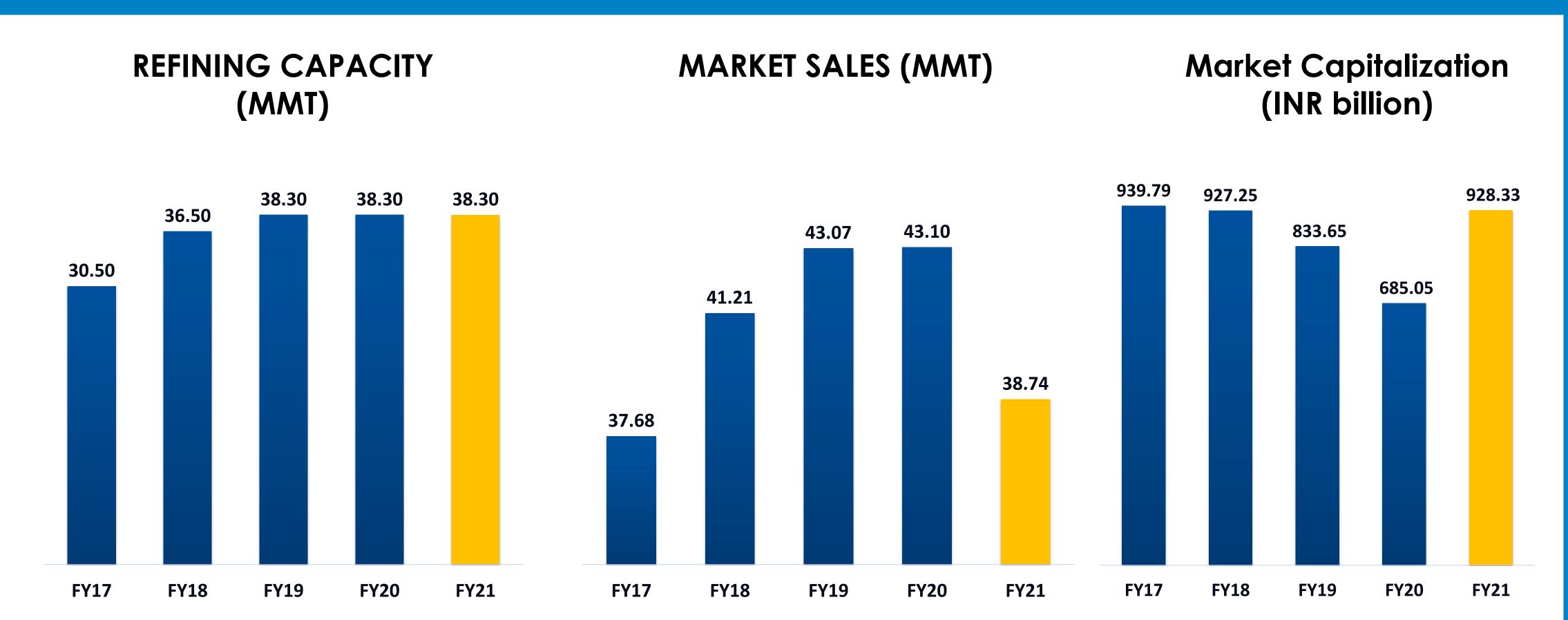
Introduction



India's 2nd largest Oil Marketing Company (OMC) with standalone domestic sales volume of 309 Ranking on Fortune 500- 2020 global list 2nd over 38.74 MMT and Market share of 22% during **FY21** India's 3rd largest in terms of **Refining Capacity** 44th Rank on **Platt's Top 250 Global Energy** 3rd 44 (15.33 % of India's refining capacity) Company Rankings 2019 1.2 BPCL's Market Capitalization recently touched ₹ 5th India's 5th largest company by turnover Lakh 1.2 Lakh Cr Cr Balanced portfolio with Strategically located The Govt. of India conferred BPCL with Recipient of Oil **Refineries and Marketing Infrastructure** Marketing - Company of the "MAHARATNA" status in Sep 2017 Year in 2019 by FIPI

BPCL 5 Year Key Physical Indicators





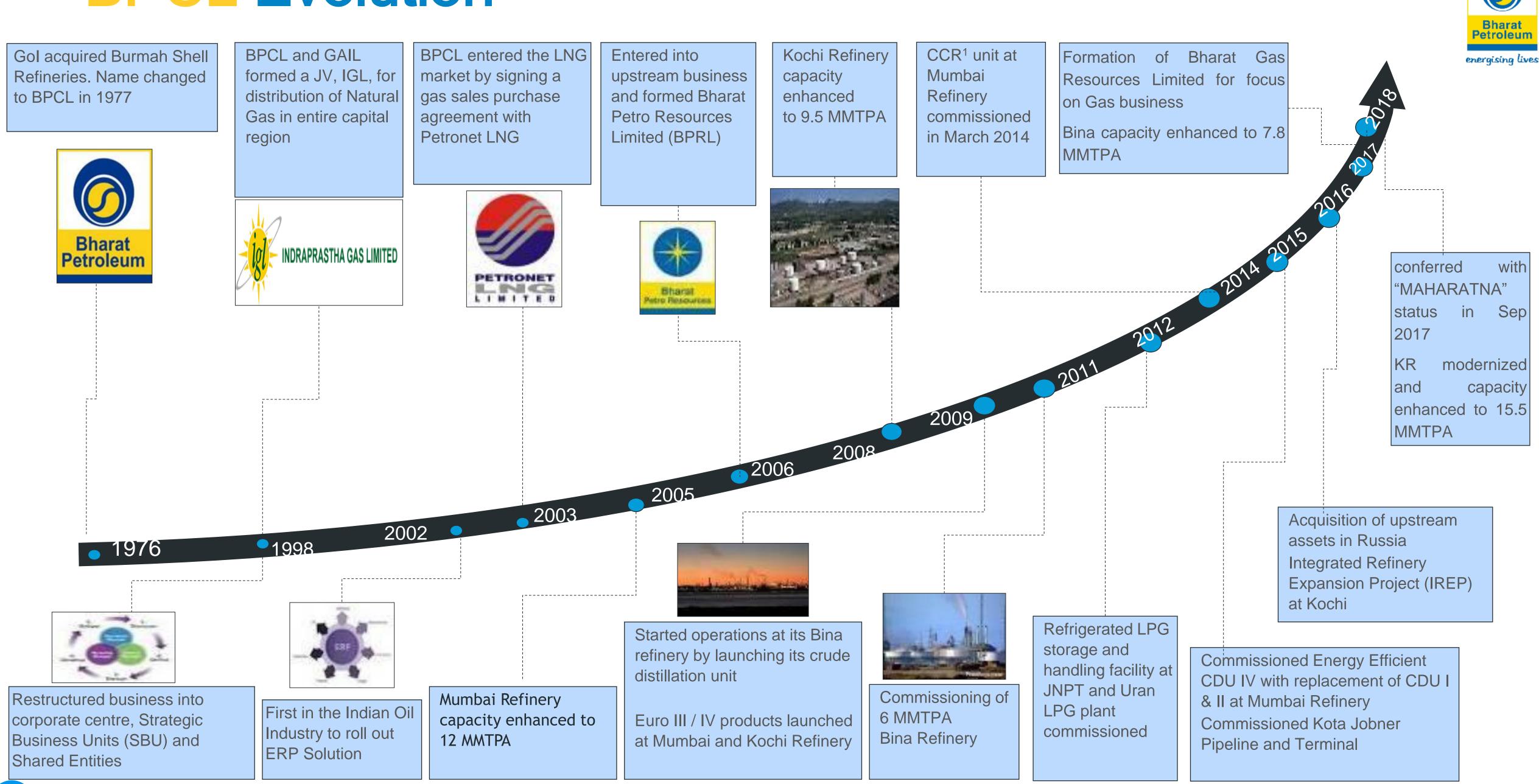
Entire throughput/capacity of Bina Refinery & NRL have been considered

Market Capitalization figures as on period end

India's Leading Oil and Gas Company with presence across the Hydrocarbon Value Chain

— BPCL Evolution

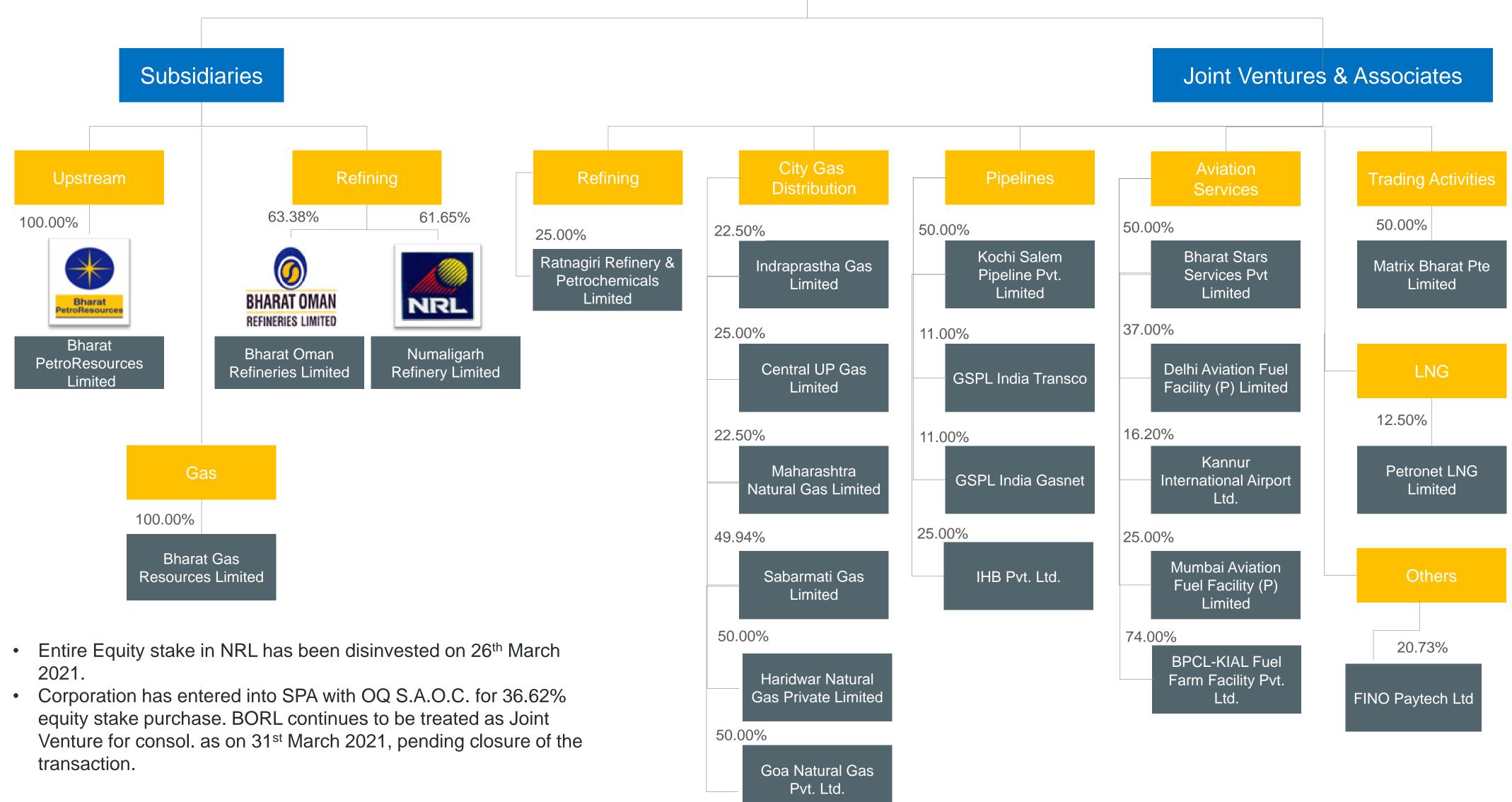




Major Subsidiaries, JVs & Associates









2. Business Overview

Asset Portfolio



20 Blocks 15 Global Partners 7 Countries Upstream **Upstream** Total, ENI, ONGC, Rosneft, Mitsui, OIL, Russia, Brazil, Mozambique, UAE, **26 Exploration Presence** BP, ADNOC, Petrobras etc. Indonesia, Australia, India **Discoveries** E&P Midstream & Downstream Refining 4 Refineries 38.30 MMT SBM 937 km Infrastructure Strategically located Refining Capacity Vadinar-Bina Crude oil pipeline at Vadinar and Kochi 100% BORL & NRL considered Refining 80 Retail 54 LPG **58** Aviation **Marketing** 4 Lube Geographical **Areas incl. JVs** Infrastructure **Depots Service Stations** blending plants **Bottling Plants** Storage 2241 Km Specific & Multi 17.84 MMTPA Design **Pipeline Network** capacity of Pipeline Network **Product Pipeline Network** Distribution



Distribution Network

~18,637 Retail Outlets ~6,165 LPG Distributors

STRATEGIC BUSINESS **UNITS**

ENTITIES (Support Functions)

23

EMPLOYEES

9,251

Diversified Product Offering and Presence Across Value Chain



erier gistrig tive

Refinery



Refining capacity of 38.3 MMTPA15.33% of the country's refining

capacity²

Retail



- •28.66% market share¹
- •~18,637 retail outlets
- 80 depots/installations

LPG



- •26.17% market share¹
- Currently over6165 distributors
- •54 LPG bottling plants

Industrial/ Commercial



Currently 8,000+ customers

Aviation



22.55% market
share¹ in ATF
58 Aviation service
stations

Lubricants



- •23.83% market share¹
- Currently 18,000+ customers
- More than 400+ grades of products

Gas



50+ major LNG customers

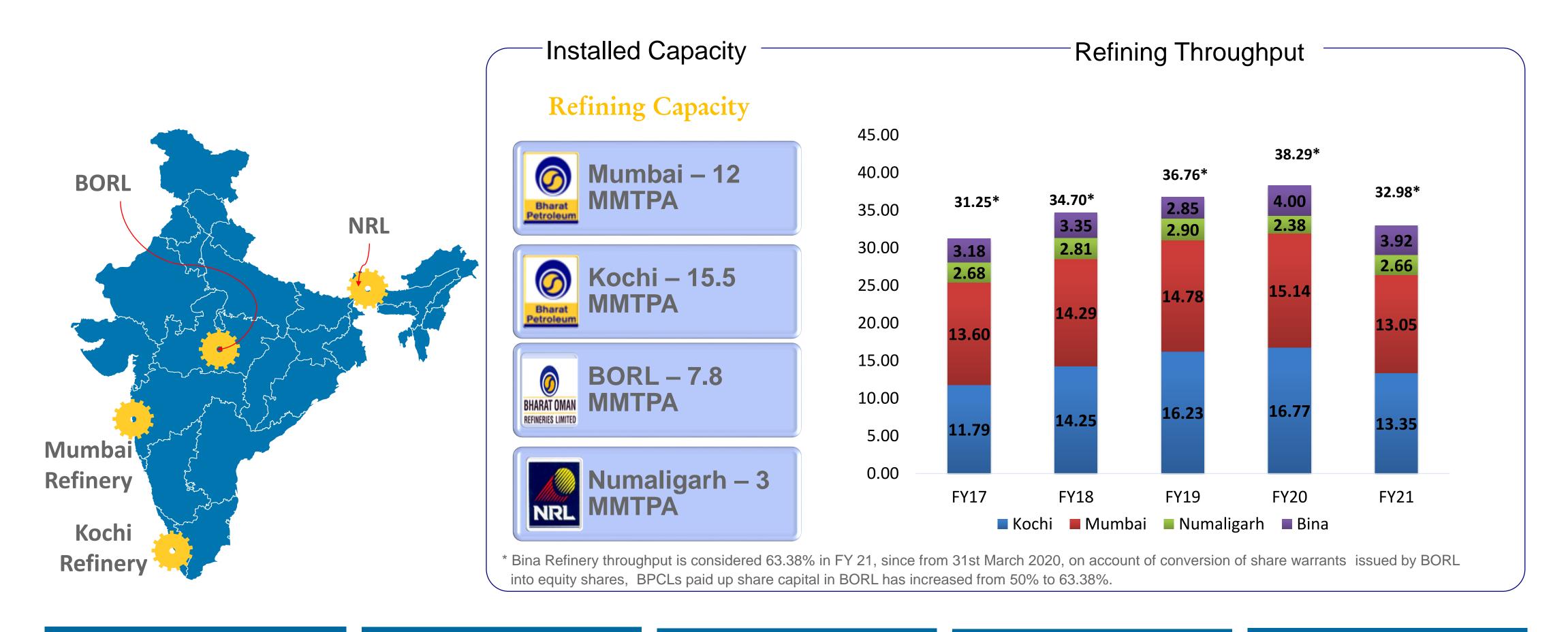
- Strategically located refineries
- Pan India presence across products
- Various Innovative offerings with ventures in allied business
- Reliable, innovative and caring supplier of I&C products
- Present at all the major gateways and airports for into plane services
- Major OEM tie ups such as Hero Moto, Honda, Genuine Oil, TVS etc.
- **Emerging Markets**

- •Four refineries in Mumbai, Kochi, Numaligarh³ and Bina
- Pioneer in branded retail outlets, branded fuels ex: Speed
- Current Domestic customer base 8.42 Crores
- Pioneer in IT integration and Supply Chain Management
- Fuel Farm
 Operations through
 MAFFFL and
 DAFFL
- Product customization
- 100% subsidiary BGRL for focus on Gas business Interest in 37 GAs

- 1. Market share includes sale by PSU as well as private oil marketing companies. For Lubricants it represents on PSUs share. All figures as of 31st Mar 2021.
- 2. Source: Ministry of Petroleum and Natural Gas, PPAC
- 3. Entire Equity stake in NRL has been disinvested on 26th March 2021

Refining Coverage





Four Strategically located refineries across India

Refinery Utilization rates above name-plate capacities

Refineries are BS VI & IMO
Compliant

Flexibility to process low & high sulphur Crude

937-km cross country pipeline to source crude to BORL

Mumbai Refinery- MR





- 12 MMTPA Capacity
- Nelson Index 8.72
- API Range: 37 to 39.8
- Lubes refinery
- Hydrocracker & 2 FCCUs

- Commissioned in 1955 with processing capacity of 2.2 MMTPA now augmented to 12 MMTPA.
- Consistently, refining throughput exceeds designed capacity
- Connected with MMBPL multi product pipeline from Mumbai to
 Delhi designed to evacuate 6 MMTPA of petroleum products
- Lowest SOX emission refinery of country (< 10 T/d)</p>
- Ongoing Projects- Marine Oil Terminal Revamp, Lubricating Oil Base Stock Revamp, Reformer Feed Unit Revamp, Kerosene Hydro Treating Unit
- Commissioned new Jetty (JD-5), can receive crude fully loaded SuezMax Vessel

MR is one of the most versatile refineries in India with state of the art monitoring tools covering entire functions of refinery

Kochi Refinery- KR





- 15.5 MMTPA Capacity
- Nelson Index 10.20
- API Range: 31.8 to 37.4
- Petrochemical FCCU & FCCU
- Delayed Coker unit for bottom upgradation

- Started its journey in 1966 with capacity of 50,000 bbl per day and currently largest PSU Refinery
- Equipped to receive crude oil in Very Large Crude Carriers (VLCCs) with SPM (Single Point Mooring)
- •A 300 km long pipeline connects the refinery to various consumption points in Tamil Nadu
- Ability to swing between MS & HSD based on demand
- Ongoing Projects- PDPP (Being Commissioned) and POPP (Niche Petrochemical Products), MSBP (MS Production Enhancement-Being Commissioned)

KR to meet fuel demand of the Indian Market and create synergy for diversification into petrochemical products

BORL





- API Range: 28 to 40
- Hydrocracker
- Delayed Coker unit for bottom upgradation

- ■Bharat Oman Refineries Limited (BORL) BPCL Interest 63.38% with
 7.8 MMT Refining capacity at BINA
- State of art technologies High Nelson Complexity Index 11.58
- Associated Facilities SPM, Crude Oil Terminal, 937-km cross country crude oil pipeline from Vadinar to Bina (VBPL)
- Bina Kota Pipeline for evacuation of products
- Low cost capacity expansion from 6 MMTPA to 7.8 MMTPA
- ■BPCL has entered into SPA with OQ S.A.O.C. for 36.62% equity stake purchase.

Bina refinery to consolidate refining portfolio required to support downstream retailing market in Northern and Central India

Numaligarh Refinery





- Numaligarh Refineries Limited (NRL)
 BPCL Interest 61.65% with 3 MMT
 Refining capacity in the north-eastern state of Assam
- Largest producer of paraffin wax in the country
- GRM of \$37.23/bbl during FY21 (including ED Benefit)

Expansion Plans

- Capacity expansion from 3 to 9 MMTPA
- ■Total Project Cost of Rs.22,594 crores
- Integrated with an 8 MMTPA 1,398 km crude pipeline from Paradeep to Numaligarh
- Integrated with a 6 MMTPA 650 km product pipeline from Numaligarh to Siliguri

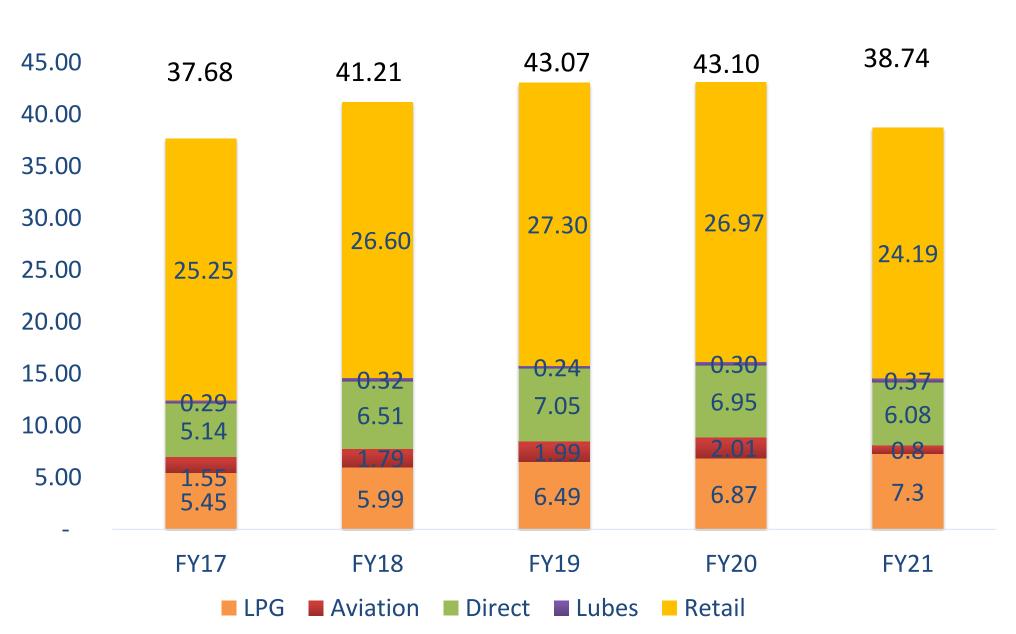
Entire Equity stake in NRL has been disinvested on 26th March 2021.

Numaligarh refinery to consolidate refining portfolio required to support downstream retailing market in North-eastern India

Marketing Operations and Efficiencies





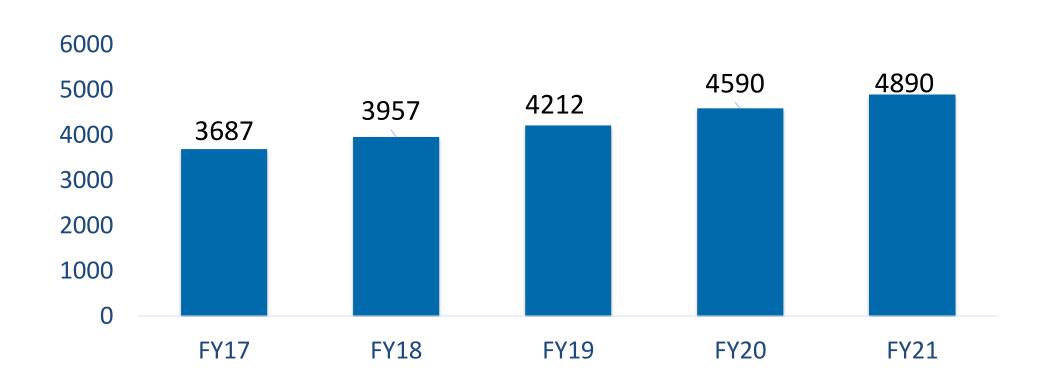


Retail Market Share MS & HSD*

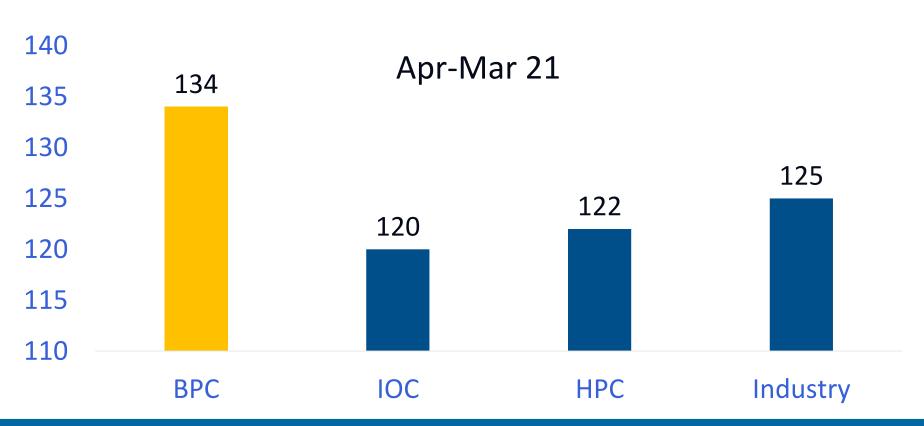
- MS 28.67%
- HSD- 29.12%

*Market share is PSU Market share on Apr-Mar 21

LPG Bottling Capacity (TMTPA)



Thru'put per Outlet BPC Vs. Industry (KL/month)



Leading Player with a Diversified product portfolio and a well-established Marketing and Distribution network

Ongoing Projects



energising lives

Kochi Refinery – MS Block Project for BS VI grade gasoline and Maximization of Naptha to gasoline (₹ 32.89 Bn) (Being Commissioned)

LPG import terminal at Haldia, West

Bengal (₹ 10.98 Bn)

(Commissioned)


Kochi – Diversification into Niche

Petrochemicals PDPP Project- Acrylic

Acid, Oxoalcohol, Acrylates

(₹ 52.46 Bn)

(Being Commissioned)







Retail Infrastructure: POL Terminal with Railway Siding at Pune, Gulbarga, & Coastal terminal at Krishnapatnam (₹ 10.69 Bn)



Bina Kanpur Product Pipeline & other pipelines (₹ 19.74 Bn)



2G ethanol refinery at Bargarh Odisha (₹ 16.07 Bn)

Upcoming Projects

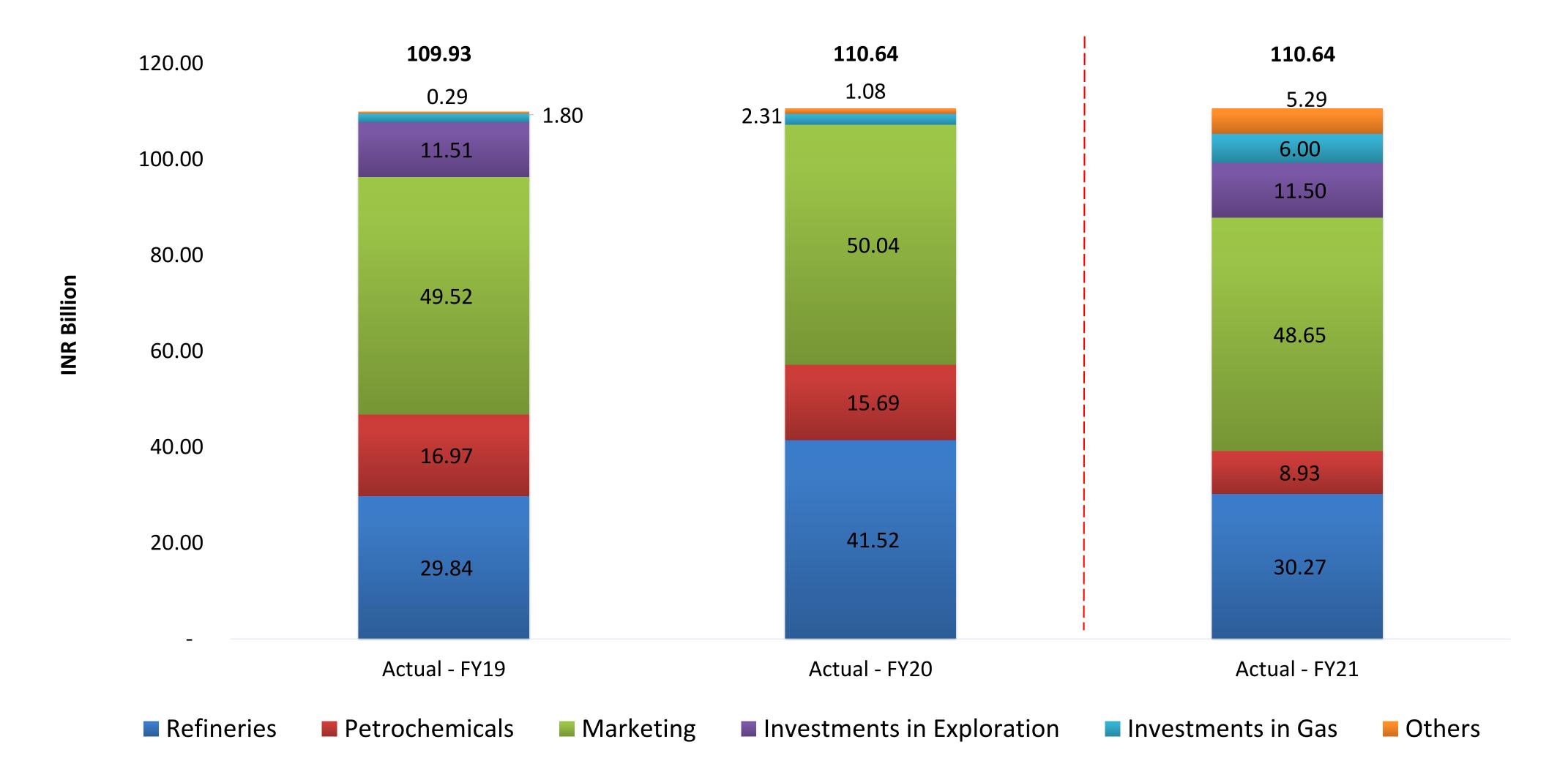


Investments in Mozambique – FID sanctioned. Project Financing agreement signed. M **UPSTREAM** BPCL has been awarded 11 GAs in 9th round and 2 GAs in 10th round of bidding M **INVESTMENTS IN GAS** Expansion of marketing infrastructure across all business verticals **MARKETING INFRASTRUCTURE** Petrochemical Project(Polyols) at Kochi to manufacture Propylene **PETROCHEMICALS** Glycol, Ethylene Glycol, Polyol **PIPELINES** Cross country LPG pipeline from Kandla to Gorakhpur through a JV **RASAYANI** Marketing Infrastructure & other facilities at Rasayani near Mumbai

Capex expenditure of INR 110.64 Bn in FY21 (Incl. investment in Subsidiaries/JVs)

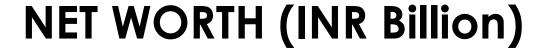
- CAPEX Strategy



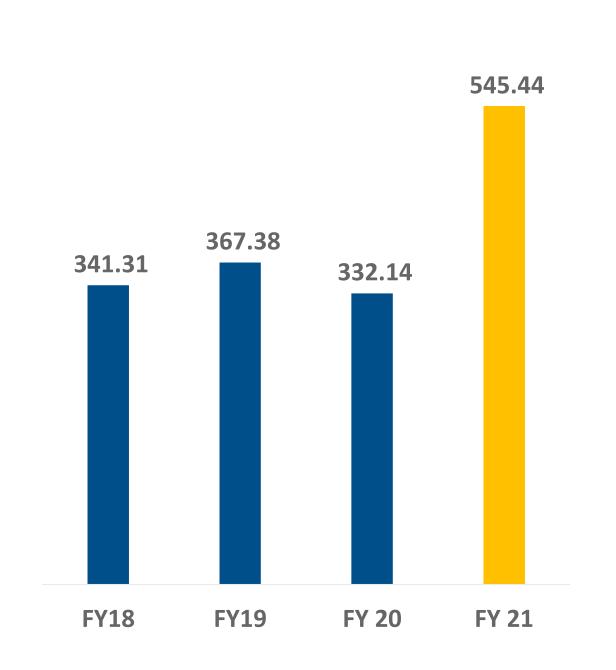


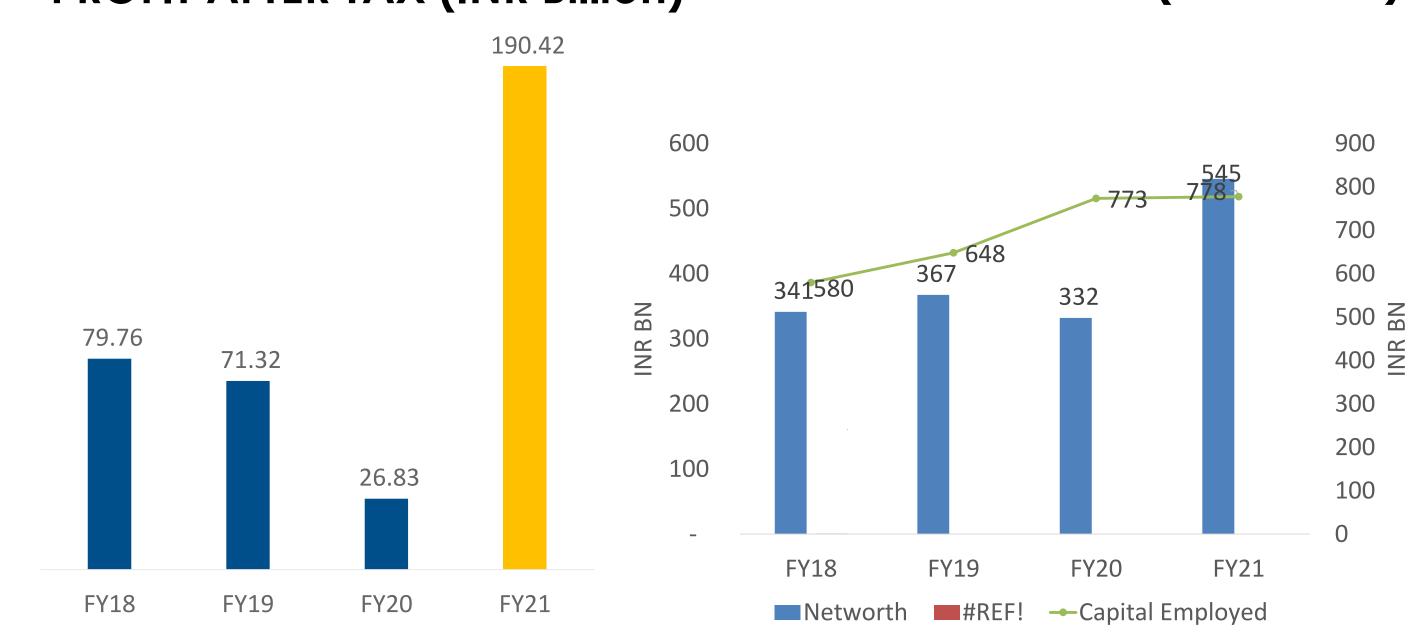
Financial Performance









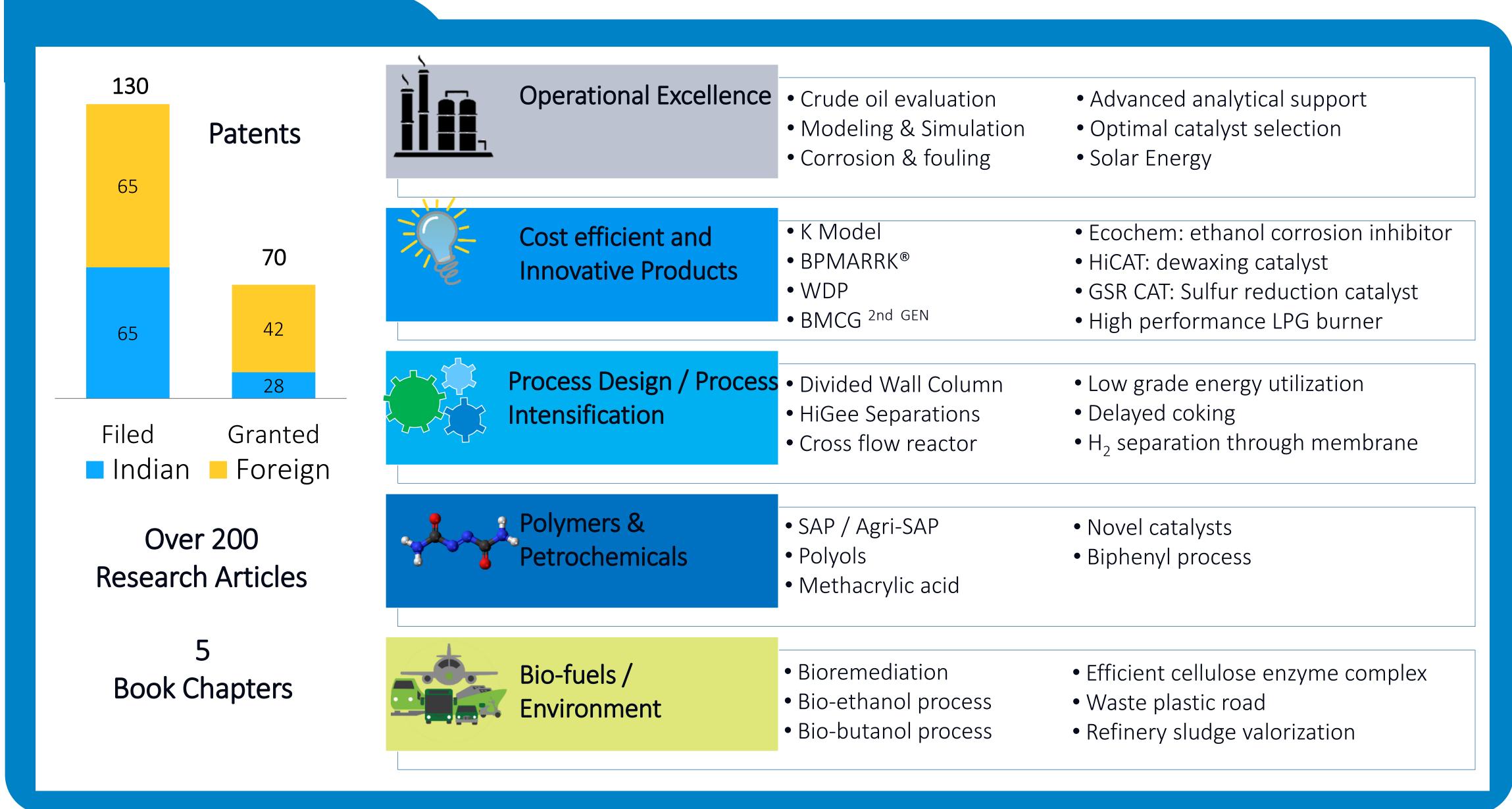


Financial Ratios	FY18	FY19	FY 20	FY 21
Total Debt-Equity	0.68	0.79	1.26	0.48
Profit After Tax as % of Total Equity *	25	20.1	8.08	34.91
Basic Earnings per Share (Rs.)	40.55	36.26	13.64	96.44

BPCL R&D

Innovative Solutions





Gas Business



energising live



Supply

- LNG supply security:
 - Long term tie ups of 0.85 MMTPA valid till 2028 at Dahej
 - 0.56 MMTPA valid till 2036 at Kochi
 - 1 MMTPA LNG tied up from Mozambique starting 2024 for 15 years.
- Also, Short Term /Spot volumes ranging from 0.80 to 1.0 MMTPA are tied up based on demand.



City Gas Distribution

- 37 Geographical Areas (GAs) which it operates either as wholly-owned or through JVs with other companies.
- CNG commissioned in Rohtak, Ahmedanagar & Aurangabad and CNG & PNG commissioned in Rupnagar District



Completed Project

Liquefied-CNG Pilot Project at Aurangabad,
 Maharashtra (commissioned in March, 2021)

• 2 more GAs rewarded in FY19 in the 10th Round

2019

- Formation of Wholly owned subsidiary-BGRL for better focus on gas business
- Bagged 11 GAs in 9th Round

2018

• Foray into Bulk Gas Marketing with Commissioning of PLL's LNG Terminal at Dahej (GJ).

2004

- Entry into Gas business through IGL (JV of GAIL & BPCL)
- Entered JV to form Petronet LNG

1998



BPRL's Upstream Story over the years...

entry Australia

Indonesia

entry

Brazil

Formation

of BPRL

& Mozambique

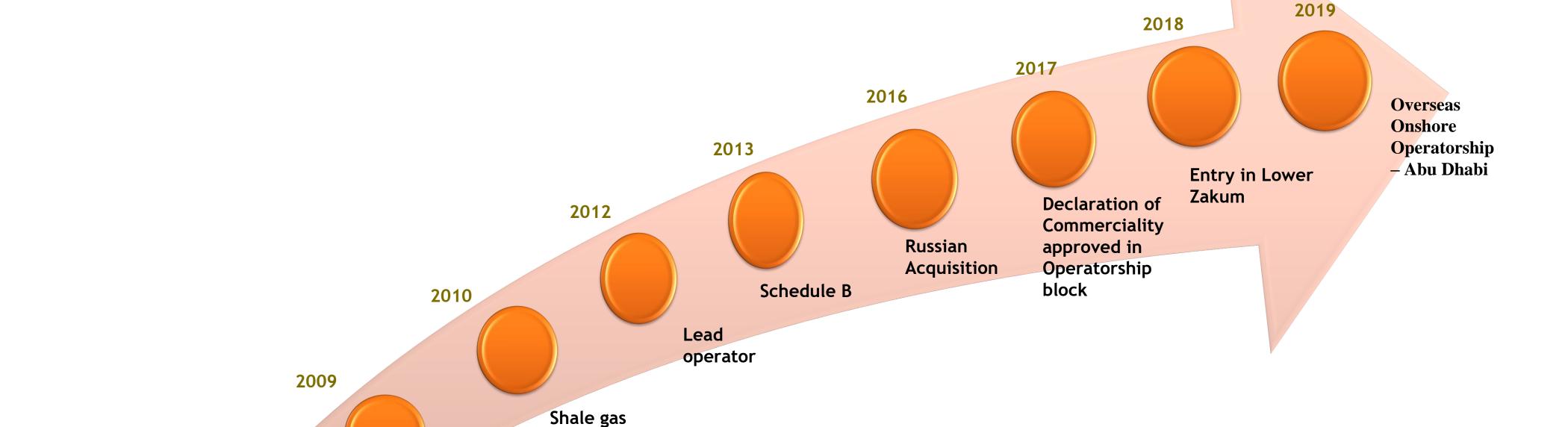
acquisition

2008

2006

Formation of E&P setup in BPCL





· Upstream - Global Spread **TYNGD** Russia energising lives Vankorneft Cauvery Basin* 1 Rajasthan Basin 3 Cambay Basin** Assam-Arakan Production Indonesia 1 Nunukan Development Exploration / **Appraisal** 1 Lower Zakum 2.5 MMToE eqv. production Onshore 1 Presence in 5 continents, 7 countries **26 Exploration Discoveries** Mozambique 1 Area 1 * 1 block in in Cauvery Basin is in Production, the rest BM-SEAL-11 Australia 1 EP413

Brazil | 1

BM-C-30

BM-POT-16

are in Exploration / Development

** 1 block in Cambay Basin in Development, the

rest is in Exploration / under relinquishment

Global Upstream Footprint

Partnership with established Oil and Gas operators expected to generate optimal returns for BPCL.



Within India				
Block	Operator	BPCL Stake	Other Partners	
NELP—IV				
CY/ONN/2002/2	ONGC	40.0%	ONGC	
NELP—VI				
CY/ONN/2004/2	ONGC	20.0%	ONGC	
NELP—VII				
RJ/ONN/2005/1	HOEC, BPRL	33.33%	IMC	
NELP—IX				
CB/ONN/2010/11	GAIL, BPRL	25.0%	EIL, BIFL, MIEL	
AA/ONN/2010/3	OIL	20.0%	ONGC	
CB-ONN-2010/8	BPRL, GAIL	25.0%	EIL, BIFL, MIEL	
DSF				
CY/ONDSF/KARAIKAL/2 016	BPRL	100%	-	
OALP				
CB-ONHP-2017/9	BPRL	60%	-	
CY-ONHP-2017/1	ONGC	40%	-	
AA-ONHP-2017/12	OIL	10%	-	

Brazil				
Block	Operator	BPCL Stake ¹	Other Partners	
BM-SEAL-11 (2 blocks)	Petrobras	20.0%	IBV	
BM-C-30 (1 block)	BP	17.85%	Total, IBV	
BM-POT-16 (2 blocks)	Petrobras	10.0%	IBV, Petrogal, BP	

Mozambique					
Block		Operator		BPCL Stake	Other Partners
Mozambique Rovuma Bas		Total		10.0%	PTTEP, Mitsui and Co., ENH, OVRL, BREML
United Arab Emirates					
Block	Oper	ator	BPCL Stake ³	Other Partners	
Lower Zakum	ADNOC		3%	CNP	C, INPEX, ENI, Total
Onshore 1	Ur <u>j</u> Bha	'	50%		

Australia				
Block	Operator	BPCL Stake	Other Partners	
EP-413	Norwest		Mitsui E&P Australia	

Russia				
Block	Operator	BPCL Stake ²	Partners	
Vankorneft (2 licenses)	Vankorneft		Rosneft, VIPL, ONGC	
TYNGD (2 licenses)	TYNGD	9.867	Rosneft, BP, TIPL	

Indonesia					
Exploration Block	Operator	BPCL Stake	Other Partners		
Nunukan PSC	Pertamina	12.5%	Videocon		

BPCL's Strategic Vision



Most
Admired
Global Company

Go-GDP Approach to Excellence

GO GLOBAL



- Expanding global footprints in Lubes, Retailing, aviation, bunkering, trading, Consulting Services
- Export Lubes to 25+ countries by 2025

GO GREEN



- EV Charging solution
- Biogas generation from waste
- Solar & Wind Energy for captive power (10% energy requirement)

GO DIGITAL



- Digitalization of refineries through AR/VR,AI
- Digitally driven unified customer experience to drive cross/upsell

GO PETCHEM



- Mfg. niche petchem products as import substitutes
- Expanding petrochemicals portfolio further

LEVERAGING

TECHNOLOGY

INFRASTRUCTURE



PEOPLE

SAFETY & SERVICE

Awards & Recognition





Among top 20 Global Oil and Gas refining and marketing Cos



Oil Marketing - Company of the Year 2019



Sustainability Award for the Best Green Product Petrochemical sector 2019



Winner under Process Innovation Leadership Awards - Frost & Sullivan PERP 2019



Digital PSU Award at the 7th PSU awards- Governance Now



Integrated Refinery Expansion Project – the Top Refining Project of the Year 2019- *Hydrocarbon Processing journal*.

Thank you!









- 1. PRSI: Public Relations Society of India
- 2. Federation of Indian Petroleum Industry-*Best Project Management Company 2018*
- 3. Golden Peacock (Institute of Directors) awarded BPCL *Excellent Corporate Governance 2018*





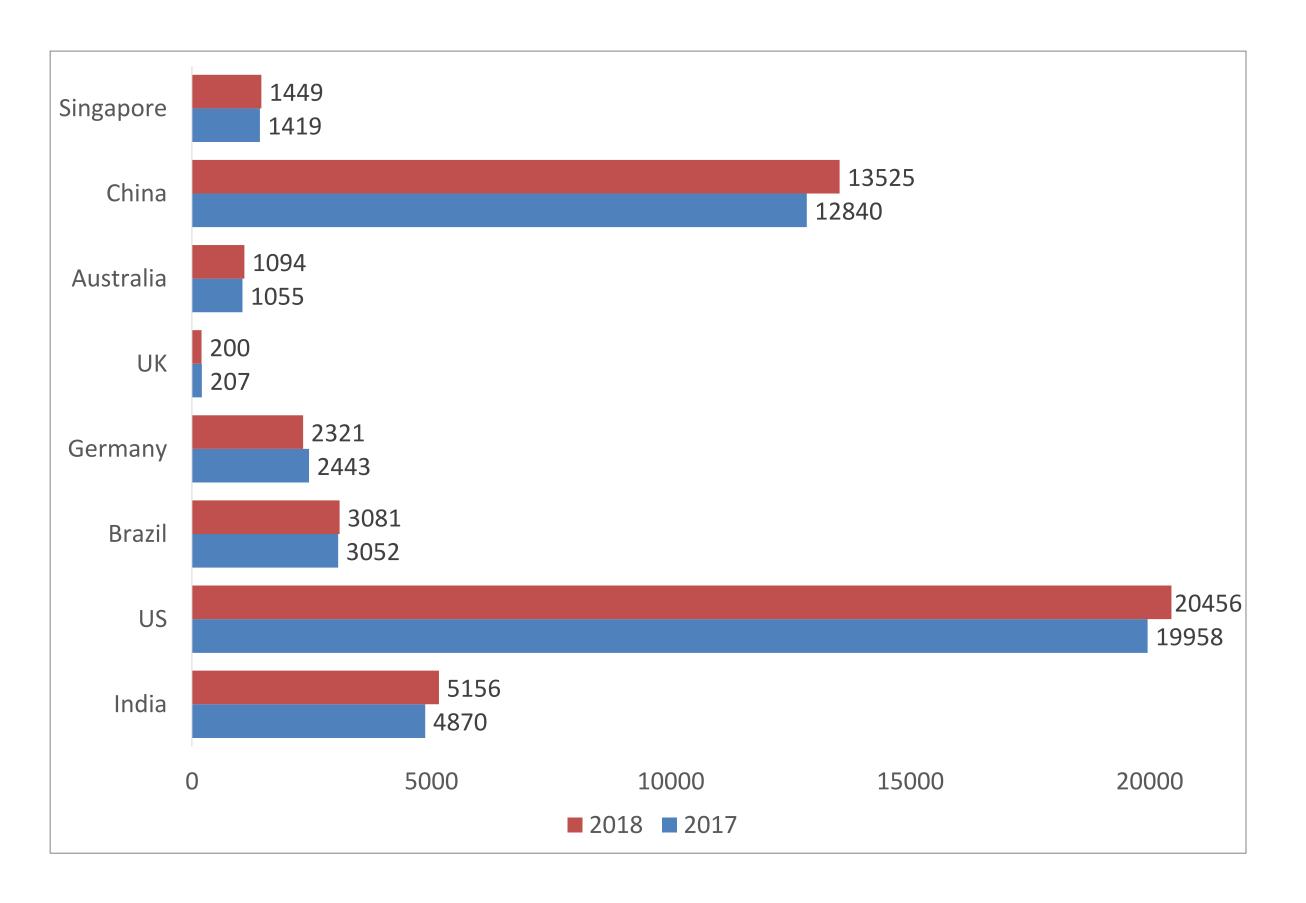
3. Industry Overview

-India - Attractive Industry Dynamics



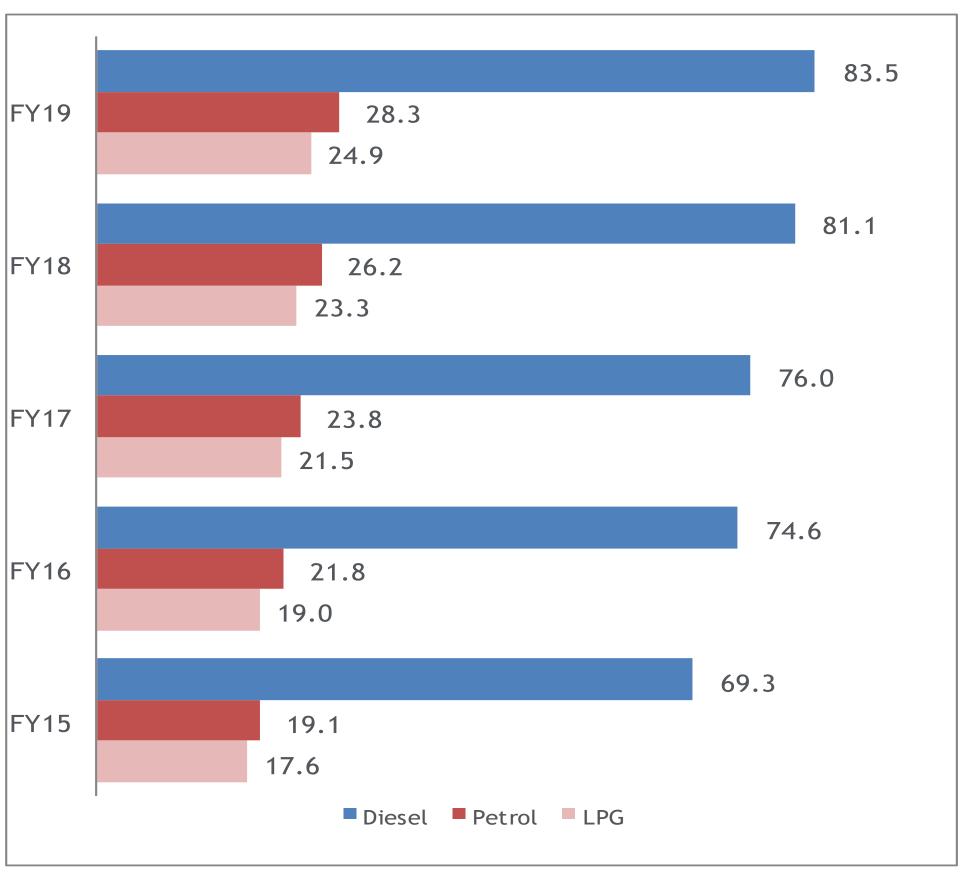
Significant potential for domestic O&G companies given low per-capita oil consumption and growing demand.

Oil: Consumption in thousands of barrels per day*



Source: BP Statistical Review of World Energy 2019

Indian Oil Demand Million Tonnes



Source: PPAC

Indian Oil Industry





Positive Policy actions

- Petrol Prices De-regulated completely
- Gasoil (Retail) Deregulation announced effective 19th October 2014
- Gasoil Bulk sales completely deregulated since January 2013
- Restricted supply/Targeted subsidies for cooking fuel products
- LPG DBTL scheme Domestic LPG fully enrolled
- SKO PDS DBTK scheme launched on pilot basis in 4 districts and now implemented in the state of Jharkhand
- Govt. has consistently compensated OMCs including BPCL for under recoveries and ensured reasonable profitability



Thank You